


Understandin g Osteopor osis and Vertebral Somores








Old Age and

Osteoporosis is a bone disease of old age. It decreases bone density and mass, causing the bones to become weak, and increasing the risk of fractures.

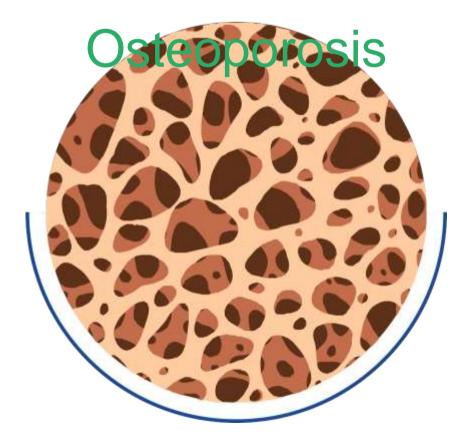
High bone



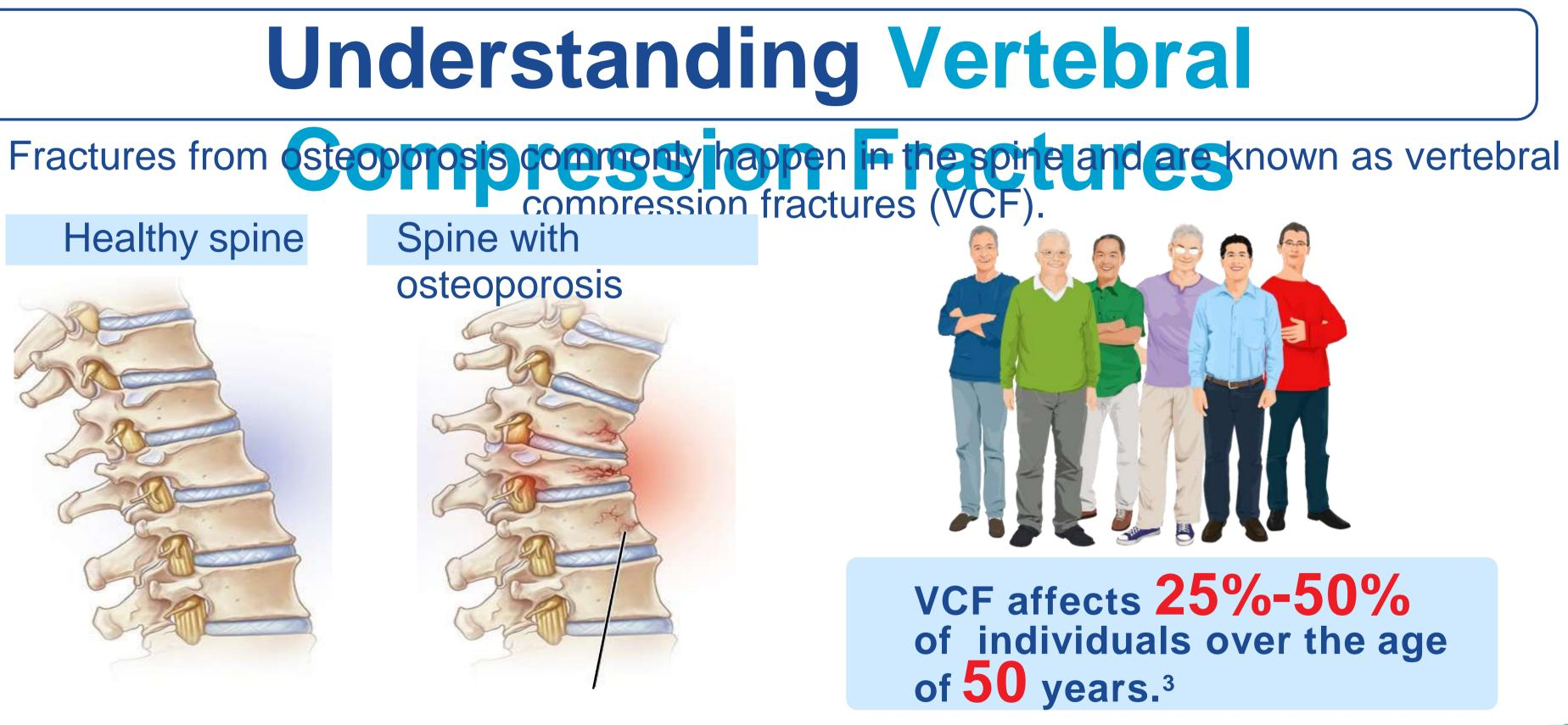
Celebrati of Dedicated Effort For Pair



Low bone







Compression fracture





VCF affects 25%-50% of individuals over the age of **50** years.³



Symptoms and Risk Factors of Vertebral

Symptoms of VC mpression



Pain in the back



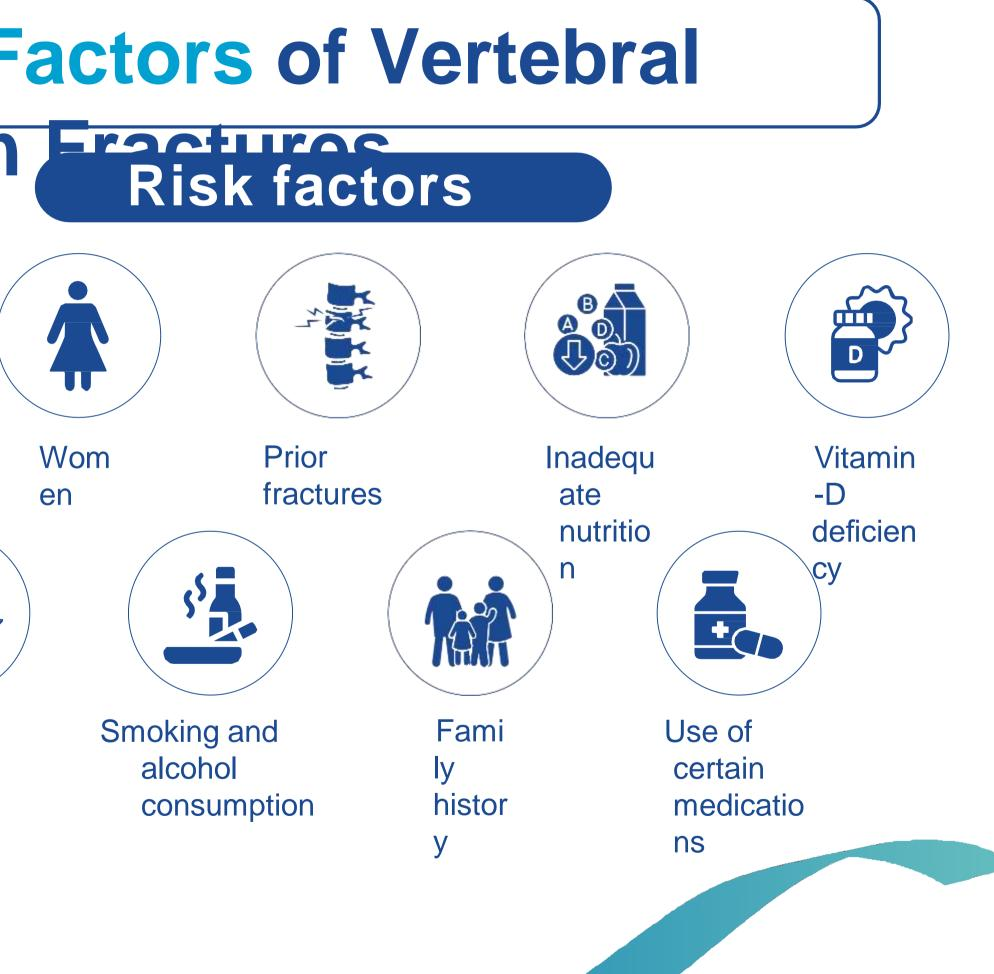
Intensifying pain with coughing and sneezing



Pain getting worse with motion/changing positions

Pain that may relieve with rest/lying down





Older age



Lack of physical activity/sun exposure

Celebratin 40 Glorious Years of Dedicated Effort For Pain Free India





Preventive Measures for Vertebral

An already existin Compares in the future.



Consume enough vitamin D and calcium through foods and

supplements







Regular appointments to get bone density checked



How Will A Pain Physician Help You in the **Treatment of Pain Associated with Vertebral Compression Fracture?**

A Pain Physician will offer a personalized solution for the pain associated with VCF

teough tailored treatment plans **Invasive Pain and Spir**

Medicati

 Non-steroidal anti-inflammatory medicines or other stronger prescription pain relievers.

ffort For Pair



n and Minimally SI).

 \bigcirc Minimally Pain al

- Vertebroplasty
- Balloon
- kyphoplasty
- Vertebral body
- stenting
- Vesselplasty V-strut
 - Neconfi









Program sponsored by Mylan Pharmaceuticals Pvt. Ltd. A Viatris Company







